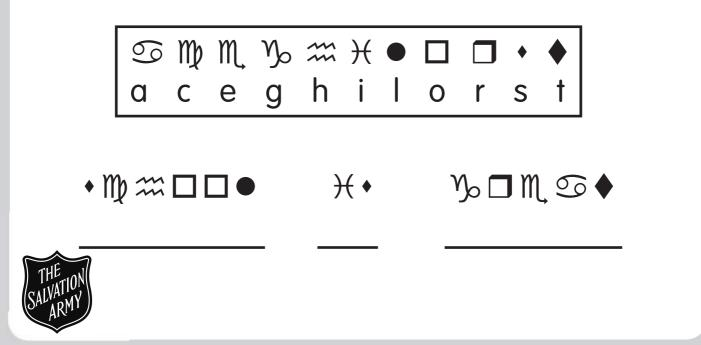
signs & symbols

Cracking codes!

Use this code to work out the message below.



signs & symbols

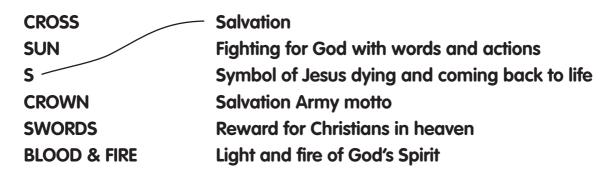
Cracking codes!

Use this code to work out the message below.

signs & symbols

The Salvation Army crest

1. Match up with different partS of the crest to the correct meanings. One has been done to help you.



- 2. Cut out the crest and stick it in your book. Leave plenty of space around it.
- 3. Now label the different parts of the crest. See if you can colour it in using the correct colours.






signs & symbols

The Salvation Army flag

Colour the flag using the correct colours

Can you remember what each colour represents?



The Red Shield



Colour in the red shield.

This is the main Salvation Army symbol used today. Find out what belief the shield represents and write it down below.

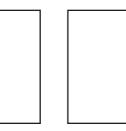




What have I learnt about symbols?

- 1. What is a symbol?
- 2. Draw some everyday signs or symbols in the spaces below.





3. Why do you think we use symbols? Why are they sometimes better than words?

- 4. Write down the names of three Salvation Army symbols.
- 5. Which Salvation Army symbol is most well-known?
- 6. Match up the colours found on the Salvation Army flag with their meanings. Draw a line between the colour and its correct meaning.

Blue	The light and fire of the Holy Spirit
Red	The purity of God
Yellow	The blood of Jesus who died to save people

7. What question would you like to ask a member of The Salvation Army?

